2014 AR FURNITURE & CAMPING COLLECTION

Shanghai

Bestway Inflatables & Material Corp. No.3065 Cao An Road, Shanghai, 201812, China Tel: 86 21 6913 5588 Fax: 86 21 5913 8383 E-mail: info@bestway-shanghai.com

Central & South America

Bestway Central & South America Ltda Salar Acostan 1282, Parque Enea, Pudahuel, Santiago, Chille Tel: 56 2 2365 0315 Fax: 56 2 2365 0323 E-mail: info@bestway-southamerica.com

Bestway (Hong Kong) International Ltd. Suite 102, 1st Floor, Tsim Sha Tsui Centre, 66 Mody Road, Kowloon, Hong Kong Tel: 852 2997 7169 Fax: 852 2997 7869 E-mail: info@bestway-hongkong.com

U.S.A.

Hong Kong

Bestway (USA) Inc. 1320 S. Priest Drive, Suite 103 Tempe, Arizona 85281, United States Tel: 1 480 838 3888 Fax: 1 480 838 1888 E-mail: info@bestway-northamerica.com

INFLATE YOUR FUN™

Europe

Bestway (Europe) s.r.l.
Via Resistenza 5,
20098 San Giuliano M.se (Mi) - Italy
Tel: 39 02 9884 881
Fax: 39 02 9884 8828
E-mail: info@bestway-europe.com





www.bestway-global.com

©2013 Bestway Inflatables & Material Corp. All Rights Reserved.





























#67274 #67002 #67003

#67004 #67348 #67471 #67472 #67287 #67473

#67406

#67407

#67408

#67447 #67448

#67223 #67224 #67225 #67226

#67463 #67462 #67465

#67464

AEROLAX AIR BED

FLOCKED AIR BED



#67453 #67458

pg 26





















NATOURA TENT

MONODOME TENT























#67419 pg 51		MEZZO TENT	
	4	#67419 pg 51	













INSULATOR SLEEPING BAG
#67420 pg 54











CAMPING MATTRESS	6
#67014 pg 57	

#67015 pg 57	CAMPING MATTRESS	
	#67015 pg 57	

OURNA TRAVEL SET







	AIR S	TEP™
	#62007 #62006 #62065	pg 60
7	#62023 #62004 #62005	pg 60

→	AIR HAI	MMER™
	#62029 #62030 #62002 #62003 #62008	pg 61

Bestway has experienced much development and growth over the past decade. The benefits of our vertically integrated factories, global sales network and after sales support services have dramatically amplified our reputation amongst both retail and corporate customers. This has in turn made the Bestway brand name into a globally recognized producer of premium products. We eagerly welcome new customers to become part of the Bestway family and sincerely trust that by teaming with Bestway, you will benefit from the dedication and excellence we apply to the creation of each and every product.

easily resolve issues that arise with their Bestway products. Our multi-lingual website, www.bestway-service.com is a knowledgebase that offers downloadable manuals, instructional DVDs, along with FAQ and the ability for customers to order spare parts.

with computers or unable to find specific answers to their questions.







02 | Furniture



#75046 - Comfi Cube

- 74cm x 74cm x 64cm (29" x 29" x 25")
- Comfortable flocked surface



#75048 - Moda Chair

- 85cm x 85cm x 75cm (33" x 33" x 29")
- Comfort flocked surface
- 2 air chamber construction
- Super comfortable design
- Great for indoor or outdoor use
- 3 assorted colors
- Heavy-duty repair patch Full color box
- 6 Ea., 8.9 kg (19.7 Lb.)





#75047 - Nestair

- Comfortable flocked surface
- unparalleled support and comfort
 Great for indoor or outdoor use



Perdura Air Chair

#75049 - Perdura Air Chair







- -a bed
- Comfortable flocked surface
 Sturdy coil-beam construction
 3 assorted colors
 Heavy-duty repair patch
 Full color box

MEM NO.	SIZE	PACK	KG (LB.)
#67277	1.91m x 97cm x 64cm (75" x 38" x 25")	6	19.2 (42.4)



06 | Multi-Max Air Couch



- 2-in-1 Multifunctional couch can be used as:
 -a double couch
 -a double bed
- Comfortable flocked surface
- Cturdy soil beam construction
- 3 assorted colors
- Hoavy duty ropair patch
- Full color box

ITEM NO.	SIZE	AR PUMP	INFLATION TIME	TRAVEL BAG	PACK	KG (LB.)	REMARK
#67339	1.88m x 1.52m x 64cm	#62055	270 SEC	YES	3	17.6 (38.8)	U.S.A.
#67356	(74" x 60" x 25")	#62056	270 SEC	YES	3	17.6 (38.8)	EUROPE







- Convenient folding designSturdy coil-beam constructionMultifunctional:

- -Double bed -Double layered bed

ITEM NO.	SIZE	AR PUMP	INFLATION TIME	TRAVEL BAG	PACK	KG (LB.)	REMARK
#75039	1.88m x 1.52m x 64cm (74" x 60" x 25")				3	14.7 (32.5)	
#75044		#62055	270 SEC	YES	2	11.4 (25.1)	U.S.A.
#75038		#62056	270 SEC	YES	2	11.4 (25.1)	EUROPE








- Quick inflation/deflation 3 interconnecting nozzle
 Comfortable flocked sleeping surface
 Sturdy coil-beam construction

ITEM NO.	TYPE	SIZE	PACK	KG (LB.)
#67387	SINGLE	1.85m x 76cm x 22cm (73" x 30" x 8.5")	6	12.1 (26.6)
#67388	TWIN	1.88m x 99cm x 22cm (74" x 39" x 8.5")	6	15.5 (34.1)
#67389	DOUBLE	1.91m x 1.37m x 22cm (75" x 54" x 8.5")	3	10.5 (23.1)
#67390	OUEEN	2 03m x 1 52m x 22cm (80" x 60" x 8 5")	3	12 4 (27 3)



12 | Alpine Air Mattress



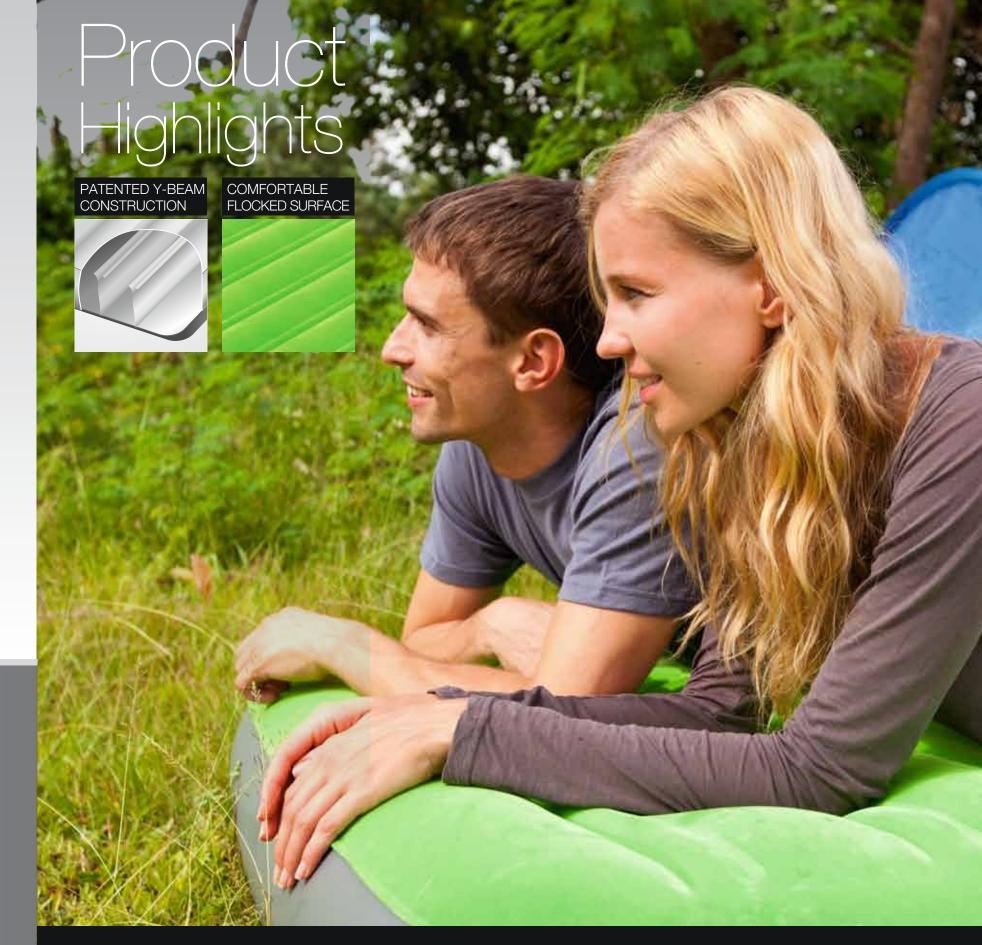
the latest engineering advancement in field of portable sleep solutions. This unique beam configuration provides a premium sleep surface that is extremely smooth and resilient, which allows for an amazing night sleep. If you have any questions, please contact one of our knowledgeable sales associates.





- Quick inflation/deflation screw valve
- Comfortable flocked sleeping surface
- Special Y-beam construction, rigid and stable
- Great for indoor & outdoor use
- Heavy-duty repair patch
- Full color hav

ITEM NO.	TYPE	SZE	PACK	KG (LB.)
#67474	TWIN	1.88m x 99cm x 22cm (74" x 39" x 8.5")	4	12.6 (27.9)
#67475	DOUBLE	1.91m x 1.37m x 22cm (75" x 54" x 8.5")	3	13.4 (29.5)
#67476	QUEEN	2.03m x 1.52m x 22cm (80" x 60" x 8.5")	3	15.7 (34.7)







- Quick inflation/deflation screw valveComfortable flocked sleeping surfaceSturdy coil beam construction

- Great for indoor & outdoor use
- Heavy-duty repair patchFull color box

ПЕМ NO.	TYPE	SZE	PUMP	INFLATION TIME	PILLOW	TRAVEL BAG	PACK	KG (LB.)	REMARK
#67000	SINGLE	1.85m x 76cm x 22cm (73" x 30" x 8.5")					6	12.2 (26.8)	
#67001	TWIN	1.88m x 99cm x 22cm (74" x 39" x 8.5")					6	15.6 (34.3)	
#67274	TWIN PLUS	1.93m x 1.22m x 22cm (76" x 48" x 8.5")					4	12.5 (27.5)	
#67002	DOUBLE	1.91m x 1.37m x 22cm (75" x 54" x 8.5")					4	13.9 (30.7)	
#67003	QUEEN	2.03m x 1.52m x 22cm (80" x 60" x 8.5")					3	12.4 (27.4)	
#67004	KING	2.03m x 1.83m x 22cm (80" x 72" x 8.5")					2	9.7 (21.5)	
#67348	TIA/INI	4 00 00 00 (74" 00" 0 5")	#62055	110.050		VEO	4	12.8 (28.2)	U.S.A.
#67471	TWIN	1.88m x 99cm x 22cm (74" x 39" x 8.5")	#62056	110 SEC		YES	4	12.8 (28.3)	EUROPE
#67472			#62055					12.8 (28.3)	U.S.A.
#67287	DOUBLE	1.91m x 1.37m x 22cm (75" x 54" x 8.5")	#62056	160 SEC		YES	3	12.8 (28.3)	EUROPE
#67349			#62055					9.8 (21.7)	U.S.A.
#67473	QUEEN	2.03m x 1.52m x 22cm (80" x 60" x 8.5")	#62056	200 SEC		YES	2	9.8 (21.7)	EUROPE
#67374	QUEEN	2.03m x 1.52m x 22cm (80" x 60" x 8.5")	#62002		YES		3	14.7 (32.4)	







- Quick inflation/deflation screw valve
 Comfortable flocked sleeping surface
 Sturdy coil beam construction
 Great for indoor & outdoor use

ITEM NO.	TYPE	SZE	PACK	KG (LB.)
#67406	SINGLE	1.85m x 76cm x 22cm (73" x 30" x 8.5")	6	12.2 (27.0)
#67407	TWIN	1.88m x 99cm x 22cm (74" x 39" x 8.5")	6	15.6 (34.4)
#67408	DOUBLE	1.91m x 1.37m x 22cm (75" x 54" x 8.5")	4	14.0 (30.9)
#67409	QUEEN	2 03m x 1 52m x 22cm (80" x 60" x 8 5")	3	12 5 (27 5)







- Quick inflation/deflation screw valve
 Comfortable flocked sleeping surface
 Sturdy coil beam construction
 Great for indoor & outdoor use
 Heavy-duty repair patch
 Full color box

ITEM NO.	TYPE	SZE	PACK	KG (LB.)
#67446	SINGLE	1.85m x 76cm x 22cm (73" x 30" x 8.5")	6	12.3 (27.2)
#67447	TWIN	1.88m x 99cm x 22cm (74" x 39" x 8.5")	6	15.8 (34.7)
#67448	DOUBLE	1.91m x 1.37m x 22cm (75" x 54" x 8.5")	4	14.1 (31.1)
#67449	QUEEN	2 03m x 1 52m x 22cm (80" x 60" x 8 5")	3	12 6 (27 7)







- Quick inflation/deflation screw valve
- Comfortable flocked sleeping surface
- Sturdy coil heam construction
- Graat for indoor & outdoor use
- Heavy-duty repair patch
- Full color box

ITEM NO.	TYPE	SIZE	PACK	KG (LB.)
#67379	SINGLE	1.85m x 76cm x 22cm (73" x 30" x 8.5")	6	12.2 (26.9)
#67380	DOUBLE	1.91m x 1.37m x 22cm (75" x 54" x 8.5")	4	13.7 (30.3)







- Quick inflation/deflation screw valve Comfortable flocked sleeping surface Built-in pillow

- Built-in foot pump that inflates bed
 Great for indoor & outdoor use

ITEM NO.	TYPE	SZE	PACK	KG (LB.)
#67223	SINGLE	1.85m x 76cm x 22cm (73" x 30" x 8.5")	6	14.0 (30.8)
#67224	TWIN	1.88m x 99cm x 22cm (74" x 39" x 8.5")	6	17.4 (38.3)
#67225	DOUBLE	1.91m x 1.37m x 22cm (75" x 54" x 8.5")	4	15.1 (33.3)
#67226	QUEEN	2.03m x 1.52m x 22cm (80" x 60" x 8.5")	3	13.1 (28.9)
#67227	KING	2.03m x 1.83m x 22cm (80" x 72" x 8.5")	2	10.5 (23.1)

Heavy-duty repair patchFull color box









- Comfortable flocked sleeping surface
- Sturdy I-beam construction
- Built-in pillow
- Heavy-duty renair natch
- Full color box

ITEM NO.	TYPE	SZE	BUILT-IN PUMP	INFLATION TIME	TRAVEL BAG	PACK	KG (LB.)	REMARK
#67463	DOUBLE	1.91m x 1.37m x 30cm	AC 110-120V	140 SEC	YES	2	10.2 (22.5)	U.S.A.
#67462	DOUBLE	(75" x 54" x 12")	AC 220-240V	140 SEC	YES	2	10.2 (22.5)	EUROPE
#67465	QUEEN	2.03m x 1.52m x 30cm (80" x 60" x 12")	AC 110-120V	160 SEC	YES	2	11.4 (25.1)	U.S.A.
#67464			AC 220-240V	160 SEC	YES	2	11.4 (25.1)	EUROPE

Product Highlights



















INFLATION TIME
DOUBLE

140 SEC
QUEEN
160 SEC

26 | Restaira Air Bed



Product Highlights

- Quick inflation/deflation screw valve
 Comfortable flocked sleeping surface
 Sturdy coil-beam construction
 Unique comfort rib design helps to eliminate roll off
 Built-in pillow

- Heavy-duty repair patchFull color box

ITEM NO.	TYPE	SZE	AIR PUMP	INFLATION TIME	TRAVEL BAG	PACK	KG (LB.)	REMARK
#67454	SINGLE	1.91m x 97cm x 38cm (75" x 38" x 15")	#62055	180 SEC	YES	2	9.8 (21.5)	U.S.A.
#67453	SINGLE		#62056	180 SEC	YES	2	9.8 (21.5)	EUROPE
#67458	QUEEN	QUEEN 2.03m x 1.52m x 38cm (80" x 60" x 15")	#62055	250 SEC	YES	2	14.2 (31.3)	U.S.A.
#67457			#62056	250 SEC	YES	2	14.2 (31.3)	EUROPE

Product Highlights

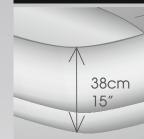








BUILT-IN PILLOW





TRAVEL BAG





INFLATION TIME SINGLE 180 sec queen 250 sec









- Comfortable flocked sleeping surfaceSturdy coil beam constructionUnique comfort rib design helps to eliminate roll off

ITEM NO.	TYPE	SZE	BUILT-IN PUMP	INFLATION TIME	TRAVEL BAG	PACK	KG (LB.)	REMARK
#67456	SINGLE	1.91m x 97cm x 38cm (75" x 38" x 15")	AC 110-120V	140 SEC	YES	2	10.6 (23.4)	U.S.A.
#67455	SINGLE		AC 220-240V	140 SEC	YES	2	10.6 (23.4)	EUROPE
#67460	QUEEN	2.03m x 1.52m x 38cm	AC 110-120V	240 SEC	YES	2	15.1 (33.3)	U.S.A.
#67459		(80" x 60" x 15")	AC 220-240V	240 SEC	YES	2	15.1 (33.3)	EUROPE













TRAVEL BAG







30 | Dreamair Premium Air Bed





- Comfort-form sleep surface provides premium comfort
 Unique rib and surround frame design offers advanced support and helps to eliminate roll offs
 Includes sleep side storage pockets
 Heavy-duty repair patch
 Full color box

ITEM NO.	TYPE	SZE	BUILT-IN PUMP	INFLATION TIME	TRAVEL BAG	PACK	KG (LB.)	REMARK
#67470	SINGLE	1.91m x 97cm x 46cm (75" x 38" x 18")	AC 110-120V	200 SEC	YES	2	15.0 (33.1)	U.S.A.
#67469	SINGLE		AC 220-240V	200 SEC	YES	2	15.0 (33.1)	EUROPE
#67433	QUEEN	QUEEN 2.03m x 1.52m x 46cm (80" x 60" x 18")	AC 110-120V	320 SEC	YES	1	11.7 (25.8)	U.S.A.
#67432			AC 220-240V	320 SEC	YES	1	11.7 (25.8)	EUROPE



COMFORTABLE FLOCKED SURFACE





















- Quick inflation/deflation screw valveComfortable flocked sleeping surfaceSturdy I-beam construction

	ITEM NO.	TYPE	SIZE	AIR PUMP	INFLATION TIME	TRAVEL BAG	PACK	KG (LB.)	REMARK	
	#67382	SINGLE	1.91m x 97cm x 46cm (75" x 38" x 18")	#62055	180 SEC	YES	2	11.9 (26.1)	U.S.A.	
١	#67381	SINGLE		#62056	180 SEC	YES	2	11.9 (26.1)	EUROPE	
-	#67344	QUEEN	2.03m	2.03m x 1.52m x 46cm	#62055	250 SEC	YES	2	17.6 (38.7)	U.S.A.
	#67345		(80" x 60" x 18")	#62056	250 SEC	YES	2	17.6 (38.7)	EUROPE	

Product Highlights









AIR PUMP

BUILT-IN PILLOW





TRAVEL BAG





INFLATION TIME SINGLE 180 sec queen 250 sec





- Comfortable flocked sleeping surfaceSturdy I-beam constructionBuilt-in pillow

ITEM NO.	TYPE	SZE	BUILT-IN PUMP	INFLATION TIME	TRAVEL BAG	PACK	KG (LB.)	RBMARK
#67402	SINGLE	1.91m x 97cm x 46cm (75" x 38" x 18")	AC 110-120V	180 SEC	YES	2	12.7 (28.0)	U.S.A.
#67401	SINGLE		AC 220-240V	180 SEC	YES	2	12.7 (28.0)	EUROPE
#67404	QUEEN	2.03m x 1.52m x 46cm (80" x 60" x 18")	AC 110-120V	240 SEC	YES	2	18.4 (40.6)	U.S.A.
#67403			AC 220-240V	240 SEC	YES	2	18.4 (40.6)	EUROPE

Product

CONSTRUCTION

COMFORTABLE FLOCKED SURFACE















INFLATION TIME SINGLE 180 sec queen 240 sec





- Comfortable flocked sleeping surface
 Sturdy I-beam construction
 Unique comfort rib design helps to eliminate roll off
 Stability enhancing lower chamber

ITEM NO.	TYPE	SZE	BUILT-IN PUMP	INFLATION TIME	TRAVEL BAG	PACK	KG (LB.)	REMARK
#67450	QUEEN	2.03m x 1.52m x 56cm (80" x 60" x 22")	AC 110-120V	300 SEC	YES	1	11.1 (24.4)	U.S.A.
#67451			AC 220-240V	300 SEC	YES	1	11.1 (24.4)	EUROPE

Product Highlights

CONSTRUCTION

COMFORTABLE FLOCKED SURFACE




TRAVEL BAG

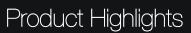













- Sturdy I-beam construction
 Recessed-center design provides a secure resting area
 Great for indoor & outdoor use

ITEM NO.	SZE	PACK	KG (LB.)
#67452	1.32m x 76cm x 20cm (52" x 30" x 8")	6	9.2 (20.3)

Product

CONSTRUCTION

COMFORTABLE FLOCKED SURFACE



PLAYPEN

REMOVABLE MATTRESS







40 | Royal Round Air Bed



- Circle-base design with sturdy backrest for superior comfortGreat for indoor & outdoor use

ITEM NO.	SZE	TRAVEL BAG	PACK	KG (LB.)
#67397	2.15m x 1.52m x 60cm (85" x 60" x 24")	YES	2	11.2 (24.6)



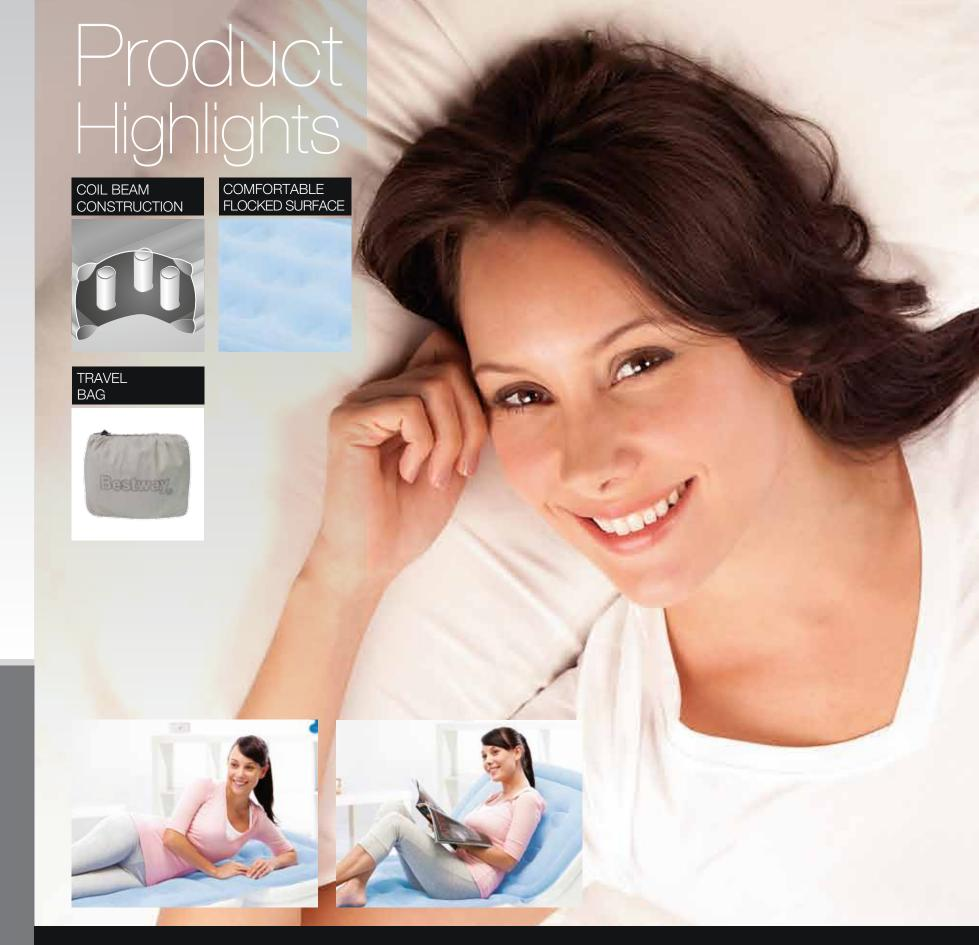




- Quick inflation/deflation screw valves
 Comfortable flocked sleeping surface
 Sturdy coil beam construction
 Stability enhancing lower chamber
 Unique comfort rib design helps to eliminate roll off

- Full color box

ITEM NO.	SIZE	TRAVEL BAG	PACK	KG (LB.)
#67386	1.98m x 84cm x 30cm (78" x 33" x 12")	YES	2	10.4 (22.9)



44 | Aslepa Air Bed





- 2-in-1 airbed includes one inflatable bed and one sleeping bag, which can be used together or seperately
- Inflatable bed:
- Sturdy coil beam construction
- Quick inflation/deflation screw valve
- Comfortable flocked sleeping surface
- Built in pillow

- Sleeping bag:
- Made with durable terylene fabric,
- polyester taffeta waterproof shell
 100% polyester hollow fiber filling (200 grs/m²)
 Sleeping bag rated to 53.6°F ~ 64.4°F
 (+12°C --+18°C)
- Great for camping or indoor use
- Heavy-duty repair patch

ITEM NO.	SIZE	TRAVEL BAG	PACK	KG (LB.)
#67434	1.85m x 76cm x 22cm (73" x 30" x 8.5")	YES	3	10.2 (22.5)



46 | Aslepa Air Bed





- 2-in-1 airbed includes one inflatable bed and one sleeping bag, which can be used together or seperately
- Inflatable bed:
- Sturdy coil beam construction
- Quick inflation/deflation screw valve
- Comfortable flocked sleeping surface

- Sleeping bag:
- Made with durable terylene fabric,
- Made with durable terylerie fabric, polyester taffeta waterproof shell
 100% polyester hollow fiber filling (200 grs/m²)
 Sleeping bag rated to 53.6°F ~ 64.4°F (+12°C --+18°C)
 Great for camping or indoor use
- Heavy-duty repair patch

ITEM NO.	SIZE	TRAVEL BAG	PACK	KG (LB.)
#67436	1.91m x 1.37m x 22cm (75" x 54" x 8.5")	YES	3	16.2 (35.7)



48 | Tents



#67278 Beach Tent

- 2.00m x 1.30m x 90cm (79" x 51" x 35")
 170T polyester tent shell
 Tent frame made of fiberglass-poles
 PE floor
 Comfortably holds 2 people
 Easy set-up & convenient to carry
 Plenty of ventilation
 Carrying bag with header card
 12 Ea., 12.6 kg (27.8 Lb.)



#67068 Monodome Tent

- 1.45m x 2.06m x 99cm (57" x 81" x 39")
 170T polyester tent shell
 Tent frame made of fiberglass-poles
 PE floor
 Built-in screen door
 Comfortably holds 2 people
 Easy set up & convenient to carry
 Plenty of ventilation
 Nylon bag with insert card
 6 Ea., 9.1 kg (20.0 Lb.)

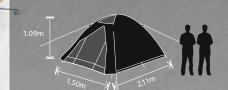






- 71cm + 2.11m x 1.50cm x 1.09m (28" + 83" x 59" x 43")
- Dome tentComfortably holds 2 people
- Comfortably holds 2 people
 Includes zip carrying bag, rain Fly, stakes, guy ropes, poles
 Tent frame made of fiberglass poles
 75-denier polyester tent shell
 Features organizer pocket, electrical ports
 1 door
 Water resistant
 Seam tape
 Easy set-up
 Ideal for camping, the beach, hunting, vacations
 Printed Nylon bag
 6 Fa. 15 7 kg (34.6 Lb)

- 6 Ea., 15.7 kg. (34.6 Lb.)





#67376 2 Person Woodlands Tent







#67416 Cultiva Tent COLORS

- 71cm + 2.11m + 71cm x 1.80m x 1.19m (28" + 83" + 28" x 71" x 47")

- (28" + 83" + 28" x 71" x 47")
 Comfortably holds 3 people
 Includes guy ropes, zip carrying bag, rain fly, stakes, poles
 Tent frame made of fiberglass poles
 Features organizer pockets, electrical ports
 2 doors
 Water resistant
 Seam tape
 Easy set-up
 Had for compine the beach, bunting and vacations



#67171 Montana Tent

- 1.00m + 2.10m x 2.40m x 1.30m (39" + 83" x 94" x 51") 1.00m + 2.10m x 2.40m x 1.30m (39" + 83" x 94
 Rain fly -170T polyester waterproof
 Inner tent-170T breathable polyester
 Tent frame made of fiberglass-poles
 PE floor
 1 door
 Comfortably holds 4 people
 Easy set up & convenient to carry
 Plenty of ventilation
 Ideal for camping/the beach/hunting/vacations
 Nylon bag with insert card
 4 Fa 14 0 kg (30.9 Lb.)

- 4 Ea., 14.0 kg (30.9 Lb.)





Twist'n





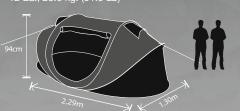




#67439 Pavillo Tent

- 2.29m x 1.30m x 94cm (90" x 51" x 37")
 170T polyurethane tent shell
 Fiberglass tent frame

- Durable PE floor
- Comfortably sleeps 2 people
 Twist 'n fold tent can be set up and packed away in seconds
 Integrated air vents for maximum ventilation
 Ideal for camping or day trips at the beach
 Nylon bag with insert card
 I2 Ea., 23.6 kg. (51.9 Lb)







- 1.93m x 1.19m x 84cm (76" x 47" x 33")

- 1.93m x 1.19m x 84cm (76" x 47" x 33")
 170T polyurethane tent shell
 Fiberglass tent frame
 Durable PE floor
 Comfortably sleeps 2 people
 Twist 'n fold tent can be set up and packed away in seconds
 Integrated air vents for maximum ventilation
 Ideal for camping or day trips at the beach
 Carrying bag with insert card
 12 Ea., 14.7 kg. (32.4 Lb)

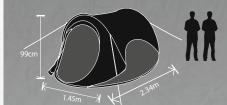




#67440 Sojourna Tent

- 2.34m x 1.45m x 99cm (92" x 57" x 39")
 170T polyurethane tent shell
 Fiberglass tent frame

- Durable PE floor
- Built-in screen door
- Comfortably sleeps 2 people
 Twist 'n fold tent can be set up and packed away in seconds
 Integrated air vents for maximum ventilation
 Ideal for camping or day trips at the beach
 Nylon bag with insert card
 12 Ea., 22.6 kg. (49.8 Lb)





#67414 Proterra Tent

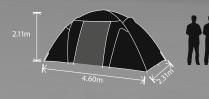
- 2.01m x 2.01m x 2.01m (79" x 79" x 79")

- Ultimate fishing / hunting / camping tent
 Includes zip carrying bag, poles, guy ropes, rain fly, stakes
 Tent frame made of fiberglass poles
 Features organizer pocket, electrical ports
 Climate-control venting system, taped seams, welded floor seam
 1 door, 2 windows
 Water resistant
 Seam tape
 Easy set-up
 Ideal for camping, the beach, hunting, vacations
 Printed nylon bag
 4 Ea., 18.8 kg (41.5 Lb.)



#67419 Mezzo Tent

- 4.60m x 2.31m x 2.11m (181" x 91" x 83")
- Family dome tent
 Two rooms design, comfortably holds 4 people
 Includes zip carrying bag, rain fly, stakes,
- Includes zip carrying bag, rain fly, stakes, guy ropes, poles
 Tent frame made of fiberglass poles
 Features room dividers, electrical ports, porch area, organizer pockets
 Climate-control venting system, welded floor seam
 2 doors
 Water resistant
 Seam tape
 Easy set-up
 Ideal for camping, the beach, hunting, vacations
 Printed nylon bag
 1 Ea., 11.3 kg (24.8 Lb.)





52 | Fold 'n Rest











Travel bag

#67385 Fold 'n Rest Camping Bed

- 1.93m x 78cm x 42cm(76" x 31" x 16.5")
 Multi-functional frame bed
 Easy-fold frame for compact storage

- Durable terylene fabric construction
 Velcro connectors
 Wide zipper door and windows
 Integrated storage compartments
- Built-in pillow

- Great for outdoor camping
 Package also includes:

 Air Hammer™ Inflation Pump (#62002)
- Weight capacity: 102 kg (224 Lb.)
 2 Ea., 22.4 kg (49.4 Lb.)





#67384 Fold 'n Rest Camping Bed

- 1.93m x 78cm x 42cm (76" x 31" x 16.5")

- 1.93m x 78cm x 42cm (76" x 31" x 16.5")
 3-in-1 frame bed
 Easy-fold frame for compact storage
 Durable terylene fabric construction
 Velcro connectors
 Built-in pillow
 Great for outdoor camping
 Package also includes:
 Air Hammer™ Inflation Pump (#62002)
 Travel bag
 Weight capacity: 102 kg (224 Lb.)
 2 Ea., 19.9 kg (43.9 Lb.)

- 1.93m x 78cm x 42cm (76"x31"x16.5")
 2-in-1 frame bed
 Easy-fold frame for compact storage
 Durable terylene fabric construction
 Velcro connectors
 Built-in pillow
 Great for outdoor camping
 Package also includes:
 Air Hammer™ Inflation Pump (#62002)
 Travel bag
 Weight capacity: 102 kg (224 Lb.)
 2 Ea., 18.0 kg (39.7 Lb.)



#67400 Fold 'n Rest Camping Bed

- 1.90m x 64cm x 42cm (75"x25"x16.5")
 Easy-fold frame for compact storage
 Great for outdoor camping
 Travel bag included
 Weight capacity: 102 kg (224 Lb.)
 2 Ea., 14.1 kg (31.1 Lb.)

54 | Sleeping Bags



#67060 Side Entry Sleeping Bag

- 1.80m x 76cm (71" x 30")
 Polyester taffeta W/R shell
 100% polyester hollow fiber filling (170 grs/m²)
 Sleeping bag comfort rated to: 53.6°F~ 64.4°F (+12°C--+18°C)
- Nylon bag with insert card10 Ea., 9.1 kg (20.1 Lb.)



#67417 Comfort quest slumber sleeping bag

- 1.91m x 84cm (75" x 33")
 Durable polyester outer shell
 Soft polyester liner for comfort and warmth
 3 pounds of polyester insulation keeps you comfortable down to 50°F (10°C)
- 2-way zipper allows for airflow at the foot of the bag
 Bonus removable air pillow
 Convenient carry bag included
 Nylon bag with insert card
 4 Ea., 6.4 kg (14.2 Lb.)






#67420 Comfort Quest Insulator Sleeping Bag

- 2.03m x 91cm (80" x 36")
 Durable polyester outer shell
 Soft polyester liner for comfort and warmth
 5 pounds of polyester insulation keeps you comfortable down to 30°F (-1.1°C)
- 2-way zipper allows for airflow at the foot of the bag
- Bonus removable air pillow
- Convenient carry bag included
 Nylon bag with insert card
 4 Ea., 10.0 kg (22.1Lb.)





#67069 Mummy Style Sleeping Bag

- 2.21m x 76cm x 51cm (87" x 30" x 20")
 Polyester taffeta W/R shell
 100% polyester
 100% polyester hollow fiber filling (170 grs/m2)
 Sleeping bag comfort rated to: 53.6°F-64.4°F(+12°C--+18°C)
 Nylon bag with insert card
 10 Fa. 9.4 kg (20.7 Lb.)
- 10 Ea., 9.4 kg (20.7 Lb.)



(12°C-18°C)



- 1.91m x 84cm (75" x 33")
 Durable polyester outer shell
 Soft polyester liner for comfort and warmth
 4 pounds of polyester insulation keeps you comfortable down to 40°F (4.4°C)
- 2-way zipper allows for airflow at the foot of the bag

- Bonus removable air pillow
 Commercial machine washable
 Convenient carry bag included
 Nylon bag with insert card
 4 Ea., 8.2 kg (18.1 Lb.)



#67413 Comfort Quest Easy-Inflate Camp Mat

- No need to add air! This camp mat self-inflates with an integrated foam core, simply unroll the mat and it's ready to use.
 Constructed of durable & moisture resistant PVC material.
- for outer shell
- Comfortable thermal foam inside the light weight Comfortable thermal foam inside the light weigh 1.78m x 48cm (70" x 19") mat
 Weigh 20% lighter than standard PVC mats
 Non-slip bottom design
 Prefect for carrying and camping
 Nylon bag with insert card
 6 Ea., 6.8 kg (15.0 Lb.)



56 | Solar-Pro Shower™



#58224 Solar-Pro Shower™

- 41cm x 58cm (16" x 23")
- Solar heated
- Easy to read temperature strip
- Compact and easy to use
- Reinforced handle is convenient for hanging and transporting the shower
- Heats up to 20 L (5.3 gal) of water for multiple
- Great for outdoor adventures
- 24 Ea., 11.9 kg (26.3 Lb.)



SOLAR



New Thermometer

#67013 Camping Chair

- Easy to carry
- Great for the outdoors
- Nylon adjustable straps with quick release buckles attached to use as a chair
- Red/blue two tone colors
- Repair patch Full color box
- 0.43 mm (17.2 ga.) canvas-feel fabric top; 0.30 mm (12.0 ga.) vinyl bottom





#67015 Camping Mattress

- 1.93m x 74cm (76" x 29")
- Sturdy I-beam construction

- Repair patch Full color box
- 0.43 mm (17.2 ga.) canvas-feel fabric top; 0.30 mm (12.0 ga.) vinyl bottom
- Material: Rayon



- 1.93m x 74cm (76" x 29")
- Great for the outdoors
- Red/blue two tone colors
- Built-in pillow
- Repair patch Full color box
- 0.43 mm (17.2 ga.) canvas-feel fabric top; 0.30 mm (12.0 ga.) vinyl bottom
- 12 Ea., 14.6 kg (32.1 Lb.)

#67016 Camping Mattress

- 2.03m x 1.47m (80" x 58")
- Great for the outdoors
- Sturdy I-beam construction
- Red/blue two tone colors
- Repair patch Full color box
- 0.43 mm (17.2 ga.) canvas-feel fabric top; 0.30 mm (12.0 ga.) vinyl botton
- 4 Ea., 13.2 kg (29.2 Lb.)



58

#67445 Sojourna Travel Set

The Sojourna travel set includes a comfort-form air pillow, sleep shade, and soft earplugs to create a quiet, restful space wherever you go.

- Comfort-form air pillow:
 46cm x 28cm (18" x 11")
 Comfort-flocked surface

- 18cm x 8cm (7.1" x 3.2")
- Outer layer polyester fabric, inner layer sponge
- Blocks out light while allowing air in

- Earplugs:
 Φ1.3cm x 2.5cm (Φ0.5" x 1")
 High elastic polyester
 Shaped to fit the ear soundly and comfortably
- Full color box
- 36 Ea., 4.2 kg (9.2 Lb.)



#67121 Flocked Air Pillow

- 48cm x 30cm (19" x 12")
- · Sturdy I-beam construction
- Easy to carry
- · Great for indoor & outdoor use
- Comfortable flocked surface
- For use as a pillow or a cushioned seat
- Repair patch Full color box
- 36 Ea., 6.1 kg (13.5 Lb.)



#67173 Fabric Air Pillow

- 48cm x 30cm (19" x 12")
- Sturdy I-beam construction
- Easy to carry
- Great for indoor & outdoor use
- · Comfortable fabric surface
- For use as a pillow or a cushioned seat
- Repair patch Full color box
- 0.43 mm (17.2 ga.) canvas-feel fabric top;
- 0.25 mm (10.0 ga.) vinyl bottom
- · Material: Rayon



#67006 Flocked Travel Pillow

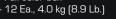
- 46cm x 28cm (18" x 11")
- Great for long or short trips
- Comfortable flocked surface
- Full color box
- 36 Ea., 4.4 kg (9.8 Lb.)


SIDEWINDERTM POWER AIR PUMPS COUNTRICE CONTROLL OF THE PROPERTY OF THE PROP



#62038 Sidewinder™ D Cell Air Pump

- 6V == 40W
- 3 valve adaptors
- Inflates and deflates
- Use 4 x LR20/D Cell size batteries (Battery not included)
- CE approved EMC approved
- Full color box





#62059 - 2 Go Air Pump

- 12V --- 65W
- 3 valve adaptors
- Inflates and deflates
- Plugs into 12V --- outlet
- EMC approved
- E-mark approved
- 12 Ea., 4.8 kg (10.6 Lb.)



#62077 #62076

12V Sidewinder™ AC/DC Air Pump

- Air pump with optional power input: transformer and car plug - 3 valve adaptors
- Inflates and deflates
- Full color box

Sidewinder™ **AC Air Pump**

- 3 valve adaptors Inflates and deflates
- Full color box #62055
- 110-120V~60Hz, 0.95A
- UL approved 12 Ea., 6.5 kg (14.3 Lb.)

#62056

- 220-240V~50Hz, 120W
- CE approved
- GS approved EMC approved
- 12 Ea., 6.3 kg (13.9 Lb.)

#62077

- 12V --- 2A 12 Ea., 6.0 kg (13.3 Lb.)

#62076

- 12V --- 36W - CE approved
- GS approved - EMC approved
- E-mark approved 12 Ea., 6.0 kg [13.2 Lb.]







Sidewinder™ AC Sprint Air Pump

- 3 valve adaptors
- Flexible hoseInflates and deflatesFull color box

#**62079** - 110-120V~60Hz, 1.75A - 12 Ea., 10.5 kg [23.2 Lb.]

#62080

- 220-240V~50Hz, 210W
- CE approved
- GS approved EMC approved 12 Ea., 10.6 kg [23.4 Lb.]

4.8V Rechargeable Sidewinder™ Air Pump

- 4.8V == 55W - Includes 4 x 1500mA rechargeable batteries - 3 valve adaptors

Inflates and deflates - Full color box

#62084

- Air Pump can be recharged with optional power input:

- 110-120V charger
- 12V car charger 12 Ea.,8.1 kg (17.9 Lb.)

#62083

- Air Pump can be recharged with optional power input:

- 220-240V charger
- 12V car charger



AIR STEP™ **AIR PUMPS**



Air Step™ - Air Pump

- 13cm (5")
- Air volume: 500cc
- Inflation and deflation ports
- Flexible hose
- 3 valve adaptors to fit nearly every inflation valve
- Polybag with header card
- 36 Ea., 5.6 kg (12.3 Lb.)



Air Step™ - Air Pump

- 18cm (7")
- Air volume: 1,900cc
- Inflation and deflation ports
- Flexible hose
- 3 valve adaptors to fit nearly every inflation valve
- Polybag with header card
- 12 Ea., 5.1 kg (11.3 Lb.)





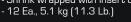
#62065 Air Step™ - Air Pump

- 21cm x 12cm (8.3" x 4.7")
- Inflates when pressed Air volume: 900cc
- Flexible hose
- 3 valve adaptors to fit nearly every inflation valve
- Designed to provide maximum
- Polybag with header card
- 24 Ea., 8.5 kg (18.7 Lb.)



#62023 Air Step™ - Air Pump

- 23cm x 15cm (9" x 6") 1,600cc air chamber for rapid inflation/deflation
- Easily switches from inflation to deflation
- Flexible hose
- 3 valve adaptors to fit nearly every inflation valve
- Designed to provide maximum
- Shrink wrapped with insert card





#62004 Air Step™ - Air Pump


- 28cm x 19cm (11" x 7.5") - 2,600cc air chamber for rapid
- inflation/deflation
- Easily switches from inflation to deflation
- Flexible hose
- 3 valve adaptors to fit nearly every inflation valve
- Designed to provide maximum
- Shrink wrapped with insert card - 12 Ea., 7.2 kg (16.0 Lb.)



#62005 Air Step™ Pro - Air Pump

- 29cm x 22cm (11.4" x 8.7")
- 4,200cc air chamber for rapid inflation/deflation
- Easily switches from inflation to deflation
- Flexible hose
- 3 valve adaptors to fit nearly every inflation valve
- Designed to provide maximum
- Shrink wrapped with insert card
- 12 Ea., 9.5 kg (20.8 Lb.)





AIR HAMMER™ AIR PUMPS



#62008 Mini Air Hammer™

- Inflation Pump
- 28cm (11") - Air volume: 2×250cc
- Inflates on up and down stroke
- Heavy duty construction
- Compact size - 2 assorted colors
- Polybag with header card 36 Ea., 5.1 kg (11.2 Lb.)



- 30cm (12")
- Air volume: 2 x 700cc
- Large air chamber for rapid inflation
- Inflates on up and down stroke
- Flexible hose
- 3 valve adaptors to fit nearly every inflation valve - Designed to provide maximum
- airflow
- Full color box - 12 Ea., 4.8 kg (10.7 Lb.)



#62003 Air Hammer™ - Inflation Pump

- 36cm (14")
- Air volume: 2 x 910cc - Large air chamber for rapid
- inflation - Inflates on up and down stroke
- Flexible hose
- 3 valve adaptors to fit nearly every inflation valve - Designed to provide maximum
- airflow - Full color box
- 12 Ea., 6.4 kg [14.0 Lb.]



Air Hammer™

- Inflation Pump
- 40cm (16") Inflates/ deflates on up and down
- Air volume: 2 x 1,500cc
- Easily switches from inflation to deflation
- Flexible hose
- 3 valve adaptors to fit nearly every
- inflation valve - Heavy-duty construction

#62029

- Full color box - 6 Ea., 5.7 kg [12.7 Lb.]
- #62029BAG

- Shrink wrapped with insert card 6 Ea., 5.1 kg (11.3 Lb.)



- 48cm (19")
- Inflates / deflates on up and down stroke
- Air volume: 2 x 2,000cc - Easily switches from inflation to deflation
- Flexible hose
- 3 valve adaptors to fit nearly every inflation valve
- Heavy-duty construction

#62030

- Full color box - 4 Ea., 4.3 kg (9.4 Lb.)

#62030BAG

- Shrink wrapped with insert card - 6 Ea., 5.3 kg (11.6 Lb.)





AIR!

AIR HAMME